100 FREE

Name:	Date:
IVI. 700	STRATEGIES
EXAMPLES	anina.
 Take deep breaths Do a positive activity 	ball ball
3. Play sports4. Think of something funny	Name:
5. Take walk	ODTAIC
6. Pro 2 2 7. 7. Sto	COLTIAR
8. List o mu	
I. Use part of the	Dr. C
12. Say the to	66. Cours o K
to an adult	67. Malis the fit
15. Close your eyes and relax 16. Say, "I can do this"	69. Comply Mayor K
17. Visualize your favorite place18. Think of something happy	70. Visualize a stop sign 71. Laugh
19 Think of a pet you love	72. Smile in the mirror
bout someone you love sleep	73. Smile at others 74. Do schoolwork
2 SUCCESS pook	15. Look at animal mint
* *	76. Hyperfocus on an object 77. Notice 5 things you can see
20. The in a journal	78. Paint with water colors 79. Use a relaxation app

90.

91.

92.

93. 94.

95. 96.

97.

Name:		
I NOTTIE:		

Date: _____

COPING STRATEGIES



EXAMPLES OF COPING STRATEGIES:

- I. Take deep breaths
- 2. Do a positive activity
- 3. Play sports
- 4. Think of something funny
- 5. Take a quick walk
- 6. Practice yoga
- 7. Stand up and stretch
- 8. Listen to music
- 9. Take a time out
- 10. Slowly count to ten
- II. Use positive self-talk
- 12. Say something kind to yourself
- 13. Talk to a friend
- 14. Talk to an adult
- 15. Close your eyes and relax
- 16. Say, "I can do this"
- 17. Visualize your favorite place
- 18. Think of something happy
- 19. Think of a pet you love
- 20. Think about someone you love
- 21. Get enough sleep
- 22. Eat a healthy snack
- 23. Read a good book
- 24. Set a goal
- 25. Jog in place
- 26. Write in a journal
- 27. Hum your favorite song
- 28. Doodle on paper
- 29. Draw a picture
- 30. Color a coloring page
- 31. Clean something

- 32. Meditate
- 33. Use a stress ball
- 34. Dance
- 35. Write a letter
- 36. Look at pictures you've taken
- 37. Make a gratitude list
- 38. List your positive qualities
- 39. Do something kind
- 40. Give someone a hug
- 41. Put a puzzle together
- 42. Do something you love
- 43. Build something
- 44. Play with clay
- 45. Hug a stuffed animal
- 46. Rip paper into pieces
- 47. Play an instrument
- 48. Watch a good movie
- 49. Take pictures
- 50. Garden
- 51. Write a list
- 52. Keep a positive attitude
- 53. Schedule time for yourself
- 54. Blow bubbles
- 55. Write a positive note
- 56. Chew gum
- 57. Paint your nails
- 58. Write a story
- 59. Blog
- 60. Read a joke book
- 61. Write a poem
- 62. Drink cold water

COPING STRATEGIES



EXAMPLES OF COPING STRATEGIES:

- 63. Draw cartoons
- 64. Read a magazine
- 65. Write a thank you note
- 66. Count to 100
- 67. Make a list for the future
- 68. Read inspirational quotes
- 69. Compliment yourself
- 70. Visualize a stop sign
- 71. Laugh
- 72. Smile in the mirror
- 73. Smile at others
- 74. Do schoolwork
- 75. Look at animal pictures
- 76. Hyperfocus on an object
- 77. Notice 5 things you can see
- 78. Paint with water colors
- 79. Use a relaxation app
- 80. Watch a funny video
- 81. Drink some tea

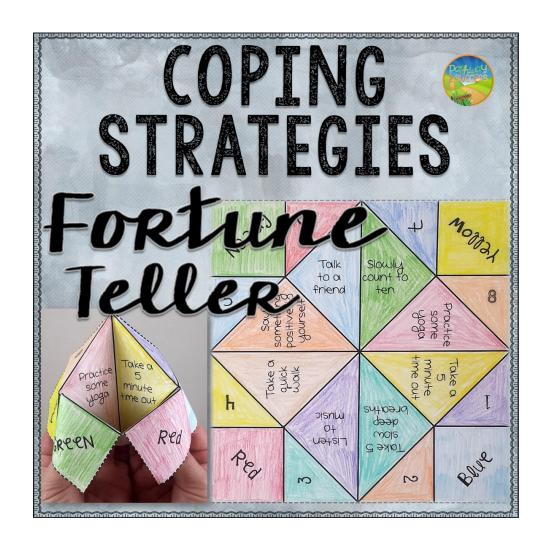
- 82. Cook or bake
- 83. Plan a fun trip
- 84. Use an I-statement
- 85. Identify your emotions
- 86. Express your feelings to someone
- 87. Write down your thoughts
- 88. Identify a positive thought
- 89. Make your day's schedule
- 90. List 10 positives about you
- 91. Ask yourself, "What do I need right now?"
- 92. Tell someone you are thankful for them
- 93. Pet an animal
- 94. Make a list of choices
- 95. Ask an adult for help
- 96. Organize something
- 97. Play a card game
- 98. Listen to nature sounds
- 99. Sit and relax all your muscles
- 100. Ask for a break

CAN YOU THINK OF ANY MORE?

IF YOU LIKE THIS PRODUCT...

Consider purchasing the Coping Strategies Paper Fortune Teller Craft!

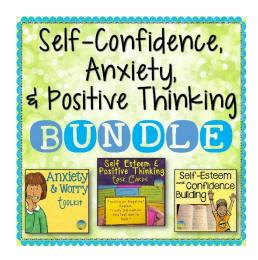
Use this paper fortune teller craft to teach and practice coping strategies for anxiety, anger, stress, depression, and other strong emotions. Kids and young adults will identify their top coping strategies and write them on the paper fortune teller to practice and refer to, as needed.

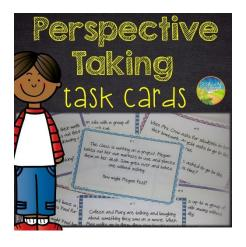


MORE Guidance & Counseling!




Build confidence, encourage positive thinking, and reduce anxiety.







Lessons,
worksheets,
task cards, and
practice to
teach the
necessary skills
kids need.





Click here to check out all of my guidance and counseling materials!

About the Author



Kristina Scully has been a special educator for over 10 years. She has a bachelor's degree in special and elementary education from the University of Hartford, along with a master's degree in special education with specialization in autism from the University of St. Joseph. She has worked extensively with kids and young adults with behavioral challenges, learning disabilities, autism, ADHD, anxiety, and other needs.

Follow Pathway 2 Success













www.thepathway2success.com

Terms of Use

This file comes with a limited use license for the original download only. Please respect the time and effort put into each project by not giving it away to others. Additional licenses can be purchased at my TpT store.

© Copyright 2017 Pathway 2 Success. All rights reserved. Permission is granted to copy pages specifically for student or teacher use only by the original purchaser or licensee. The reproduction of this product for any other use is strictly prohibited. Copying any part of the product and placing it on the Internet (even a personal/classroom website) is strictly prohibited. Doing so makes it possible for an Internet search to make the document available on the Internet, free of charge, and is a violation of the Digital Millennium Copyright Act (DMCA).

Disclaimer: These resources and materials are for supplementary support/education purposes and not intended as a replacement for counseling, education, or other necessary supports. Educators, parents, counselors, and others who utilize these materials are encouraged to seek out additional support, as needed.



Thank you VERY much for your purchase! Once you have used this product, please leave a rating on my TpT store to share your experience with others!

Clipart Credits

Krista Wallden

Paula Kim Studio

Paula Kim Studio

Commercial Use

Che Art & Digital Paper




Graphics from the Pond

RebeccaB Designs

Lindy du Plessis





Teachers Resource Force

Glitter Meets Glue











Artifex

Fish Scraps

Mrs Davies















© Pathway 2 Success http://www.teacherspayteachers.com/Store/Pathway-2-Success